
"L" Series by The Prudent Choice

Remarkable performance with only 1.2 gallons of water per rack!



DECREASES your Chemical Usage SAVES on Sewer Surcharges REDUCES Heating Costs LOWERS Water Bills Maximum Capacity: 55 racks per hour! (60 second time cycle)



A true
LOW-ENERGY,
dump and fill
dishmachine!

All "L" Series, Low-Water Machines are Convertible (corner to pass-thru or pass-thru to corner).

A True 3-door Design, with only two doors opening in either direction.

At American Dish Service, Quality People, Designs, and Products have been the foundations of our organization for over *45 years*.

www.americandish.com

L-3DWC

accumulator

Corner inside sump

with built-in scrap



Toll Free

Phone

Fax


"L" Series

LOW WATER USE - HIGH SPEED OPERATION

Available in 60, 72, and 90 second time cycles Two-stage filter protects pump and spray jets Stainless steel sump and impeller 1.2 gallons of water per rack

- Top Mount Controls
- Exterior Mounted Chemical Pump Heads
- Quick-disconnect, Easy Service Access, Electrical Controls
- True 3-Door Design, with only 2 Doors opening in either configuration
 - Eliminates water on back wall
 - Doors stay in alignment
- Eye-Level Temperature Gauge

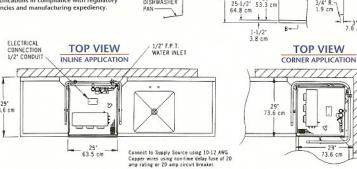
- Built-in De-liming Switch
- Large Capacity Internal Scrapper (Inside Sump Only)
- No-Adjustment Solenoid Replacement
- 1 1/2 H.P. Wash & Rinse Pump
- Prime Switches
- Automatic Chemical Feed
- Nylatron[®] Strips to Protect Stainless Doors



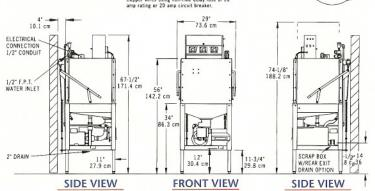
CAUTION:

Electrical and plumbing connections should be made by a qualified Service Person who will comply with all available federal, state, and local Health, Electrical, Plumbing, and Safety codes.

Manufacturer reserves the right to modify these specifications in compliance with regulatory agencies and manufacturing expediency.



DISHWASHER







I 3-DW FAMILY MODELS

L3-DVV	L60-3DW L60-3DWC	L72-3DW L72-3DWC	
NSF RATED CAPACITY (racks/hour)	55	46	37
WASH TIME (in seconds)	36	43	50
RINSE TIME (in seconds)	15	19	30
DWELL (in seconds)	09	10	10
GALLONS PER HOUR	66	55	44
TOTAL CYCLE TIME (in seconds)	60	72	90
WATER TEMPERATURE OF SUPPLY	WATER (NSF) .	120° F	MINIMUM
WATER CONSUMPTION (NSF)		1.2 GALS.	PER CYCLE
ELECTRICAL RATING (NEC)	(1.1	25 KW) 1.5 HO	RSEPOWER
RACK SIZE	S	TANDARD 19.7	5" x 19.75"
DOOR CLEARANCE		17.75" TALL x 2	0.75" WIDE
WATER INLET			(1/2") F.P.T.
DRAIN SIZE			
HEIGHT (adjuster feet will give)			
WIDTH			29"
WIDTH, TABLE TO TABLE (inline mo	del)		25"
DEPTH (overall)			28"
SHIPPING WEIGHT			307 lbs
SHIPPING VOLUME (crated)			58.7 CU. ft.

ADS has built a strong history based on Customer Service, Quality and Reliability. A Commitment to Excellence is the driving force behind American Dish Service.

Toll Free

Phone

Fax